

Barrier for LxFS - PNP out

For EX installations



Main Features

- DIN rail mounted
- PNP input from CleverLevel switches, type LxFS
- 1 x relay output
- ATEX approved for gas or dust
- Removable screw terminals

Applications

Barrier between hazardous area to control in safe area

Technical Data	
Housing	Polyamide 6 6
Mounting	35 mm DIN rail (EN50022)
Cable dimension	< 2.5 mm2
Dimensions	90 x 120 x 29 mm (HxLxW)
Weight	200 g
Mounting	DIN rail (29 mm)

Electrical specifications					
Supply voltage	22 120 Vdc 90 253 Vac 50 or 60 Hz				
Consumption	3 VA				
Switch capacity	4 A @ 250 Vac 1 A @ 30 Vdc				
Output	Relay, SPDT				

Environment

Ambient T°	-20 60°C
Storage T°	-40 80°C

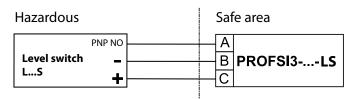
ATEX specificat	ATEX specifications					
 Approval	Ex I (M1) or II (1)G or II (1)D [Ex ia] I/IIC - [Ex iaD] ambient T°: -20°C ≤ xx Ta xx 60°C					

Barrier for LxFS - PNP out

For EX installations

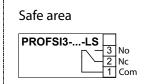
Input wiring - CN1

Level switch wiring



Level switch configured as PNP normally open

Output wiring - CN2



Switch relay output

1 SPDT (single pole double throw) relay.

Switching capability 4A at 250 VAC, 1A at 30 Vdc for $\cos \varphi = 1$ contact resistance 100 m Ω max for 100 000 operations min 20 000 000 operations min

Power supply wiring - CN3/CN4

Only one model is suitable for a very large power supply continous from 22 Vdc to 120 Vdc alternative 50 or 60 Hz : from 90 to 253 VAC

Consumption 3VA

Power distribution by mean of plug in jumpers from one unit to its neighbour (AC or DC). All connectors are removable.



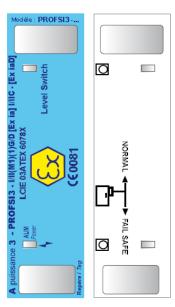
Caution

All units are equipped with 2 terminal blocks to dispatch the auxiliary power supply. One block for input and one block to make a bridge to the next unit by mean of a flat cable supplied in standard. To avoid electrical chocks, all these connectors must always be filled. If only one of the 2 terminal blocks is used (without giving supply to the next unit), the second block must be filled by the 3 points empty cap delivered in standard.

Cable-layer should connect power supply wires and jumpers on both ends of the line of interfaces.

Reference chart		ATEX electrical parameters						
		Uo	lo	Po	Co IIC	Lo IIC	Co IIB	Lo IIB
Model		V	mA	mW	nF	mH	nF	mH
PROFSI3-B25100-ALG-LS	1 input - 1 switch relay output	25.2	99	623	107	3	820	11

PROFSI3-B25100-ALG-LS is a specfic model for the Level Switch LFFS or LBFS suitable both for its functional requirement and ATEX safety parameters.



Barrier for LxFS - PNP out

For EX installations

ATEX implementation Level Switch BAUMER

To ensure both good working and safety ... the only solution : PROFSI3...LS interface



Ordering details

Barrier for LxFS-PNP output

APPROFSIS3-B25100

(SAP: 11049888)